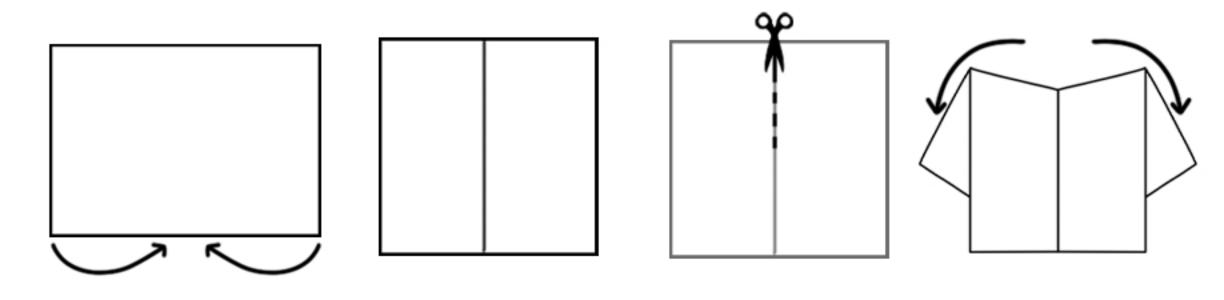
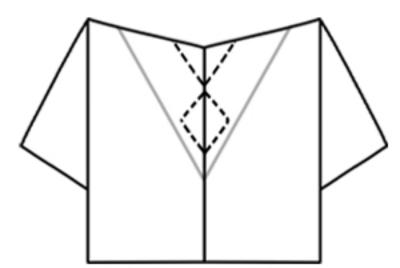
Paper Nurse Scrubs





1: Fold either side inward to meet in the middle.

- 2. Cut along the center of the paper in between the folds. Cut to halfway down the height of the paper.
- 3. Take the top of one side and fold behind at an angle to form the sleeve. Repeat with the other side.
 - 4. Cut triangles from either side of the shirt. Then, fold back to create a collar.



To make a pipe cleaner stethoscope, first curl the ends of one pipe cleaner. Cut a second in half and connect it to the center of the first, and curl the ends.





Then, add it to your shirt and decorate!



